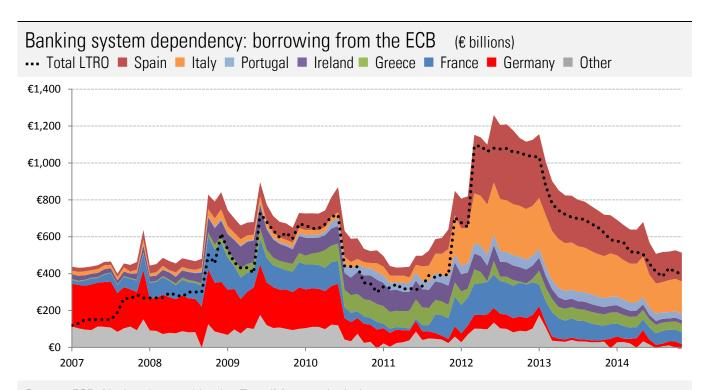
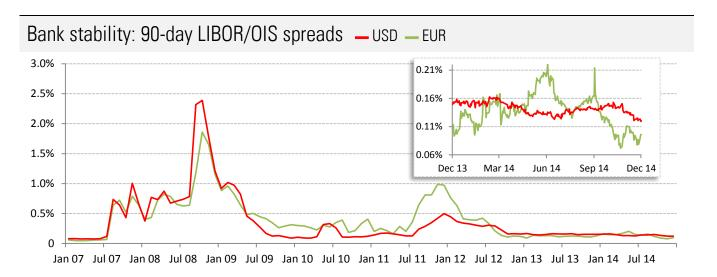


Data Insights: Euro Area Recovery Monitor

Thursday, December 4, 2014

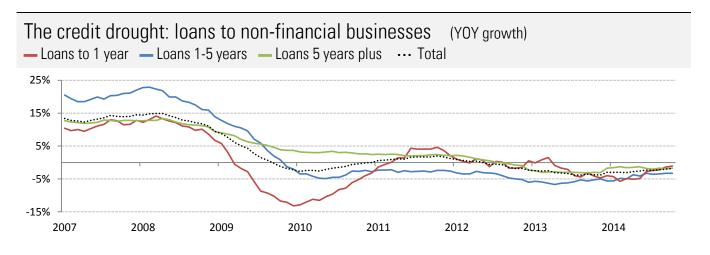


Source: ECB, National central banks, TrendMacro calculations

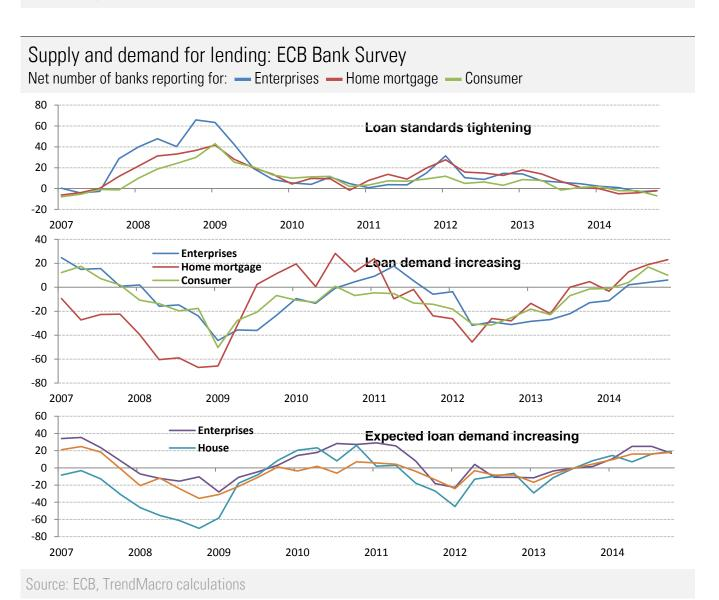


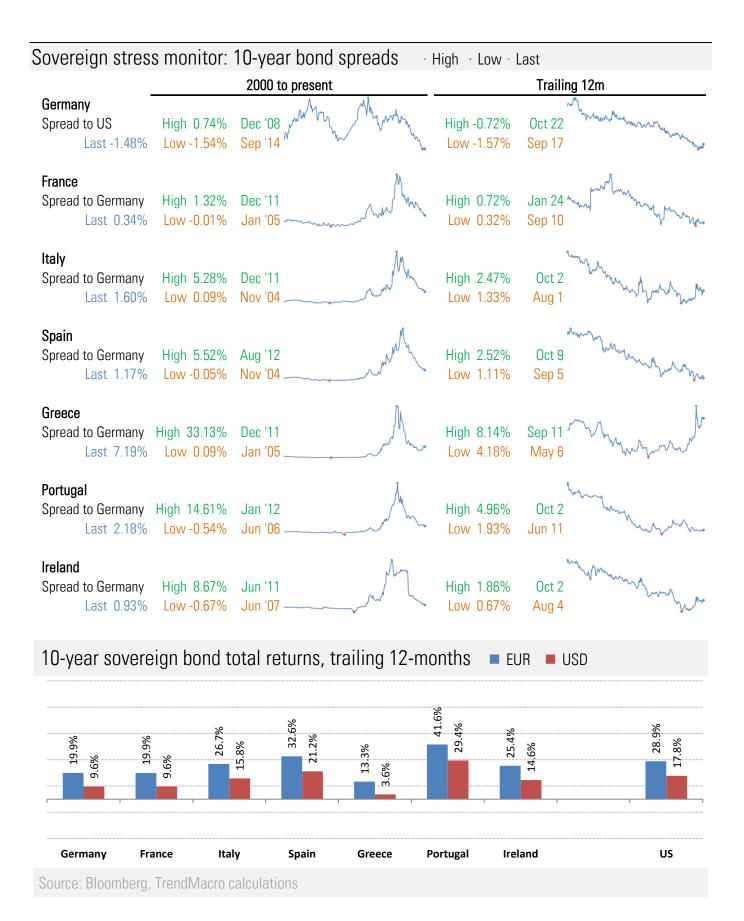
Source: Bloomberg, TrendMacro calculations

Copyright 2014 Trend Macrolytics LLC. All rights reserved. This document is not to be forwarded to individuals or organizations not authorized by Trend Macrolytics LLC to receive it. For information purposes only; not to be deemed to be recommendations for buying or selling specific securities or to constitute personalized investment advice. Derived from sources deemed to be reliable, but no warranty is made as to accuracy.



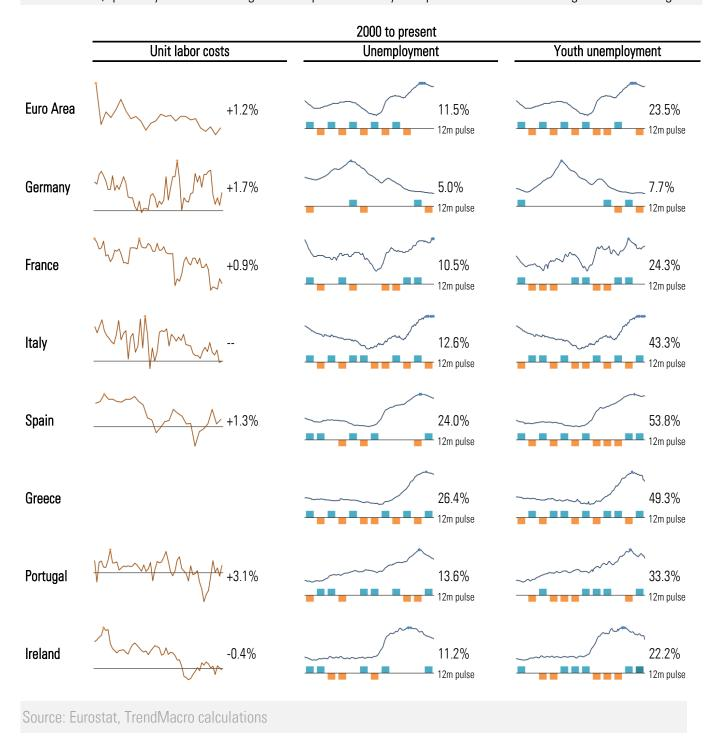
Source: ECB, TrendMacro calculations





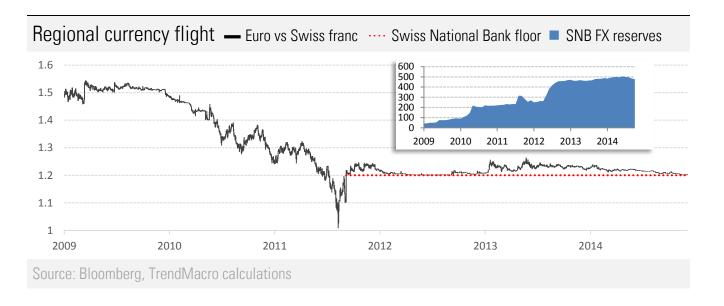
Labor market in intensive care

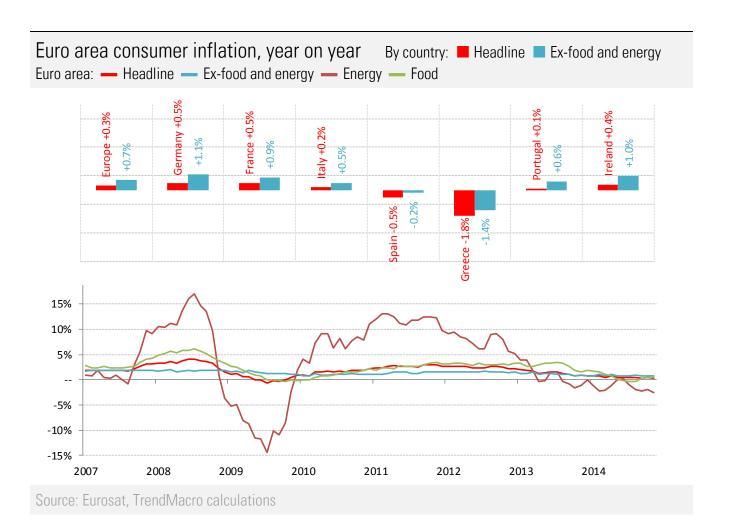
ULC: Nominal, quarterly YOY UE: - High 12m pulse: monthly ■improvement or ■worsening in rate of change



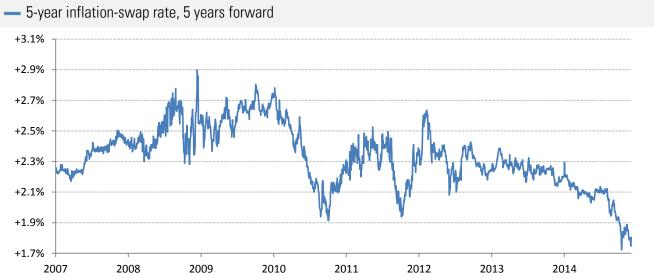
| Purchasing Manager Indices | | | | | | | |
|----------------------------|------|------|------------------|--------------|------|------|------------------|
| | | | | | | | |
| Manufacturing | Last | Prev | 13-month history | Services | Last | Prev | 13-month history |
| Eurozone Nov | 50.1 | 50.6 | | Eurozone Nov | 51.1 | 52.3 | |
| UK Nov | 53.5 | 53.3 | | UK Nov | 58.6 | 56.2 | |
| Germany Nov | 49.5 | 51.4 | | Germany Nov | 52.1 | 54.4 | |
| France Nov | 48.4 | 48.5 | | France Nov | 47.9 | 48.3 | |
| Italy Nov | 49.0 | 49.0 | | Italy Nov | 47.9 | 49.4 | |
| Spain Nov | 54.7 | 52.6 | | Spain Nov | 52.7 | 55.9 | |
| Ireland Nov | 56.2 | 56.6 | | Ireland Nov | 61.6 | 61.5 | |
| Netherlands Nov | 54.6 | 53.0 | | | | | |
| Austria Nov | 47.4 | 46.9 | | | | | |
| Greece Nov | 49.1 | 48.8 | | | | | |
| Czech Rep Nov | 55.6 | 54.4 | | | | | |

Source: Markit, TrendMacro calculations









Source: Bloomberg, TrendMacro calculations