

Data Insights: Jobs

Friday, June 6, 2014

Today's jobs data: what you need to know						
Non-farm payrolls	Change May:	+217	Revision Apr:	-6	Revision Mar: unch	nad adı
Private payrolls	Change May:	+216	Revision Apr:	-3	Revision Mar: -2	miladi
Employment	Change May:	+145				anglita.
Unemployment	Change May:	+46				արդել 1
Civilian labor force	Change May:	+192	4.71 million below trend		24.1% of entrants unemployed	- հոկերդը
Unemployment rate	Мау:	6.30%	Change May:	+0.02%		
Underemployment rate	Мау:	12.2%	Change May:	-0.1%		
Participation rate	Мау:	62.8%	Change May:	unch		
UE adjusted for participation	Мау:	12.4%	Change May:	+0.02%		
Avg weeks unemployed	Мау:	34.5	Change May:	-0.6		
% longterm unemployed	May:	34.6%	Change May:	-0.7%		
Agg hours worked index	May:	100.6	Change May:	+0.2%		
Agg weekly earnings	Мау:	117	Change May:	+0.4%		
Monthly job-finding probability	Мау:	28.4%	Change May:	-4.3%		~~^^
Monthly separation probability	Мау:	2.1%	Change May:	+0.2%		

Source: Bureau of Labor Statistics, TrendMacro calculations

May:

Change May: +342

5.0%

For more information contact us:

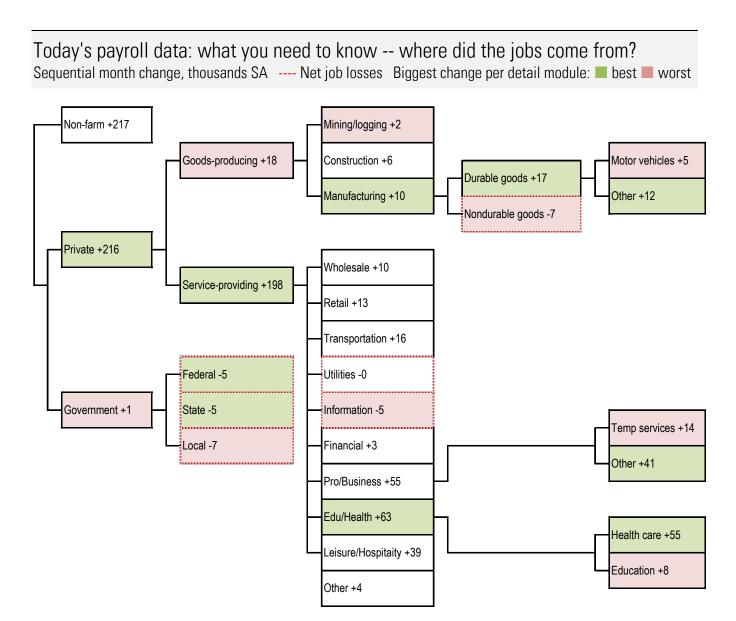
% involuntary part-time

"Household" vs "Payroll" jobs

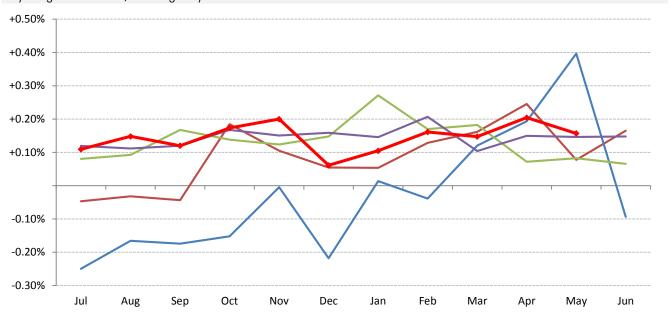
Donald Luskin: 312 273 6766 don@trendmacro.com
Thomas Demas: 704 552 3625 tdemas@trendmacro.com

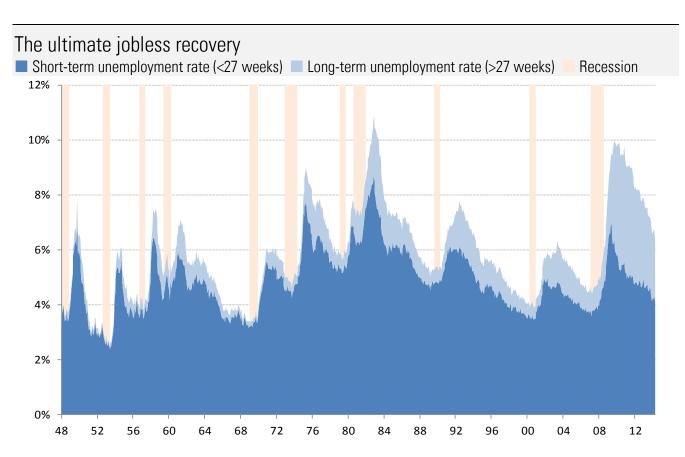
Copyright 2014 Trend Macrolytics LLC. All rights reserved. This document is not to be forwarded to individuals or organizations not authorized by Trend Macrolytics LLC to receive it. For information purposes only; not to be deemed to be recommendations for buying or selling specific securities or to constitute personalized investment advice. Derived from sources deemed to be reliable, but no warranty is made as to accuracy.

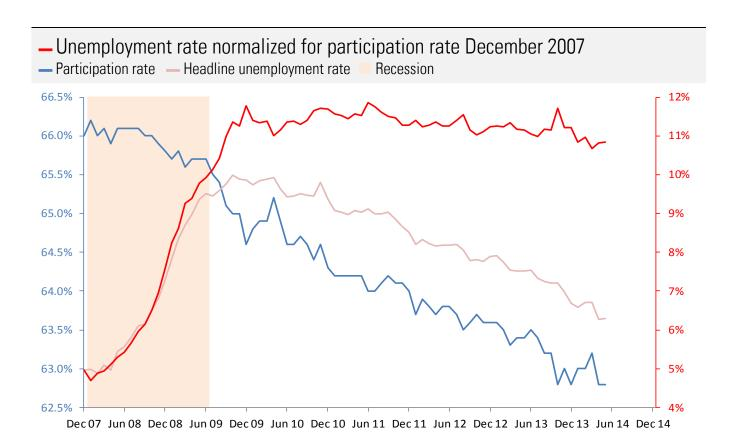
Change May: -0.1%



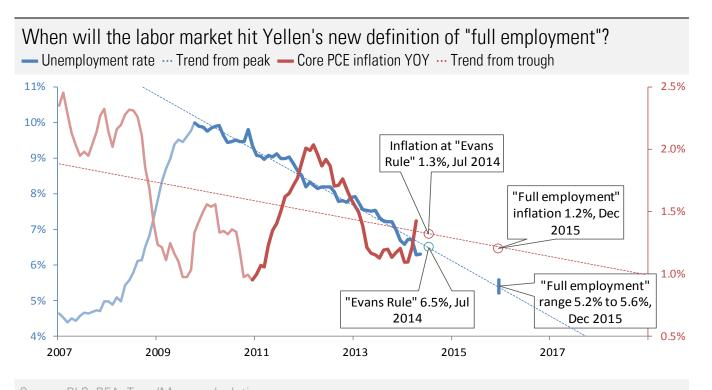








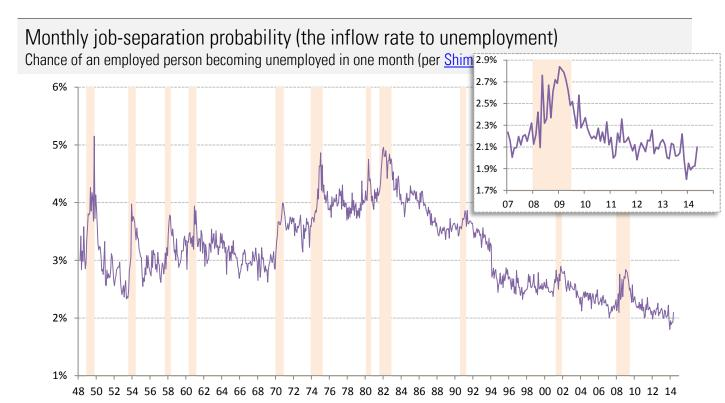
Source: BLS Current Population Survey, TrendMacro calculations



Monthly job-finding probability (the outflow rate from unemployment)

Chance of an unemployed person becoming employed in one month (per Shimer 2005) Recession

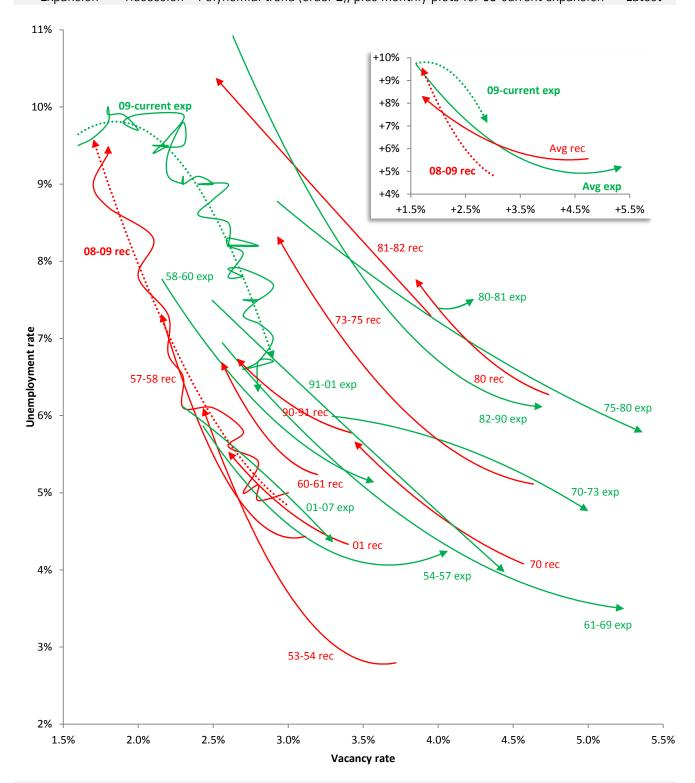




Source: BLS Current Population Survey, TrendMacro calculations

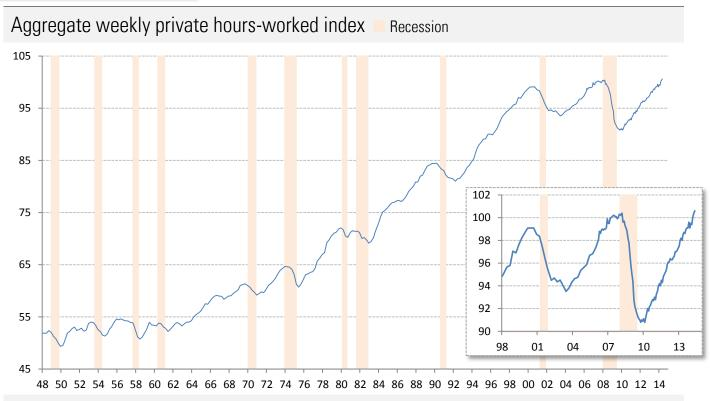
The Beveridge Curve Cycle relationship between unemployment and job openings

— Expansion — Recession Polynomial trend (order 2), plus monthly plots for 09-current expansion • Latest

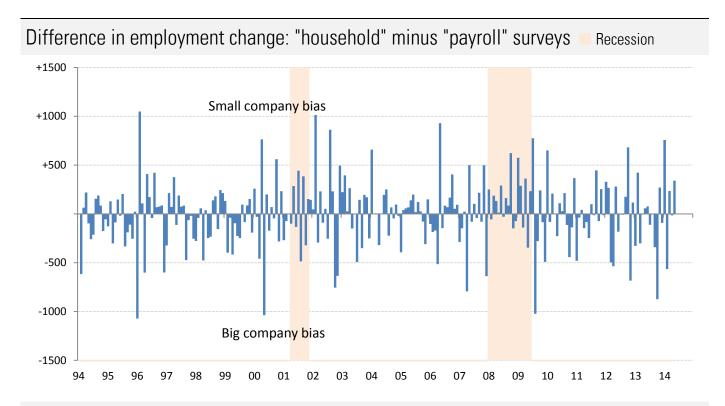


Source: BLS Current Population Survey & JOLTS. Pre-2000: Conference Board normalized per <u>Valletta (2005)</u>, TrendMacro calculations





Source: BLS Productivity and Costs (quarterly) and Current Employment Stats (recent monthly), TrendMacro calcs



Source: BLS Current Population Survey and Current Employment Statistics, TrendMacro calculations

