

Trend Macrolytics, LLC Donald Luskin, Chief Investment Officer Thomas Demas, Managing Director Lorcan Roche Kelly, Europe Research Affiliate

Data Insights: Jobs

Friday, May 2, 2014

| Today's jobs data: what you need to know |             |       |                          |                             |   |
|--|-------------|-------|--------------------------|-----------------------------|---|
| Non-farm payrolls                        | Change Apr: | +288  | Revision Mar: +11        | Revision Feb: +25           | տով ա                                   |
| Private payrolls                         | Change Apr: | +273  | Revision Mar: +10        | Revision Feb: +13           | 1111.11.111                             |
| Employment                               | Change Apr: | -73   |                          |                             | ···                                     |
| Unemployment                             | Change Apr: | -733  |                          |                             | -, n I., . I                            |
| Civilian labor force                     | Change Apr: | -806  | 4.71 million below trend | 90.9% of leavers unemployed | ուներո                                  |
| Unemployment rate                        | Apr:        | 6.28% | Change Apr: -0.44%       |                             |   |
| Underemployment rate                     | Apr:        | 12.3% | Change Apr: -0.4%        |                             | $\sim$                                  |
| Participation rate                       | Apr:        | 62.8% | Change Apr: -0.4%        |                             |   |
| UE adjusted for participation            | Apr:        | 12.4% | Change Apr: +0.15%       |                             | $\sim$                                  |
| Avg weeks unemployed                     | Apr:        | 35.1  | Change Apr: -0.5         |                             | $\bigvee \bigvee \bigvee$               |
| % longterm unemployed                    | Apr:        | 35.3% | Change Apr: -0.5%        |                             | $\sim \sim \sim \sim$                   |
| Agg hours worked index                   | Apr:        | 100.4 | Change Apr: +0.3%        |                             | ~~~~                                    |
| Agg weekly earnings                      | Apr:        | 116.5 | Change Apr: +0.3%        |                             |   |
| Monthly job-finding probability          | Apr:        | 32.7% | Change Apr: +7.0%        |                             | $\sim\sim\sim$                          |
| Monthly separation probability           | Apr:        | 1.9%  | Change Apr: +0.0%        |                             | $\sim$                                  |
| % involuntary part-time                  | Apr:        | 5.1%  | Change Apr: +0.0%        |                             | ~~~~~~~~~~~~~~~~~~~~~~~~~~~~~~~~~~~~~~~ |
| "Household" vs "Payroll" jobs            | Change Apr: | -21   |                          |                             |   |

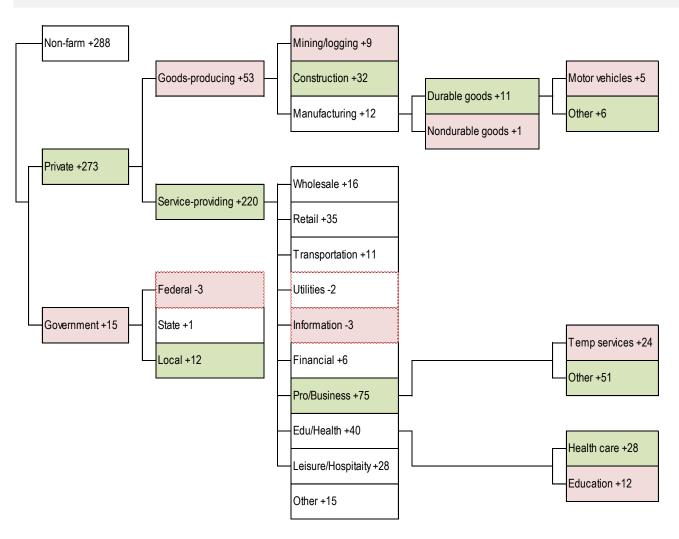
Source: Bureau of Labor Statistics, TrendMacro calculations

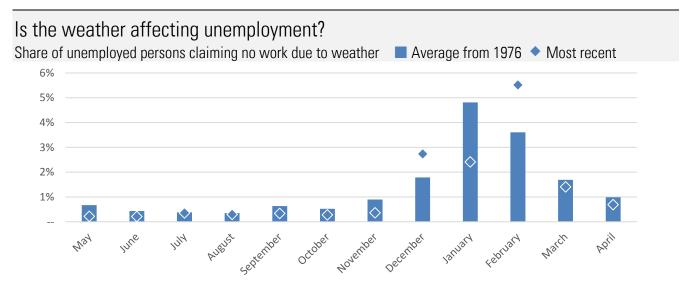
## For more information contact us:

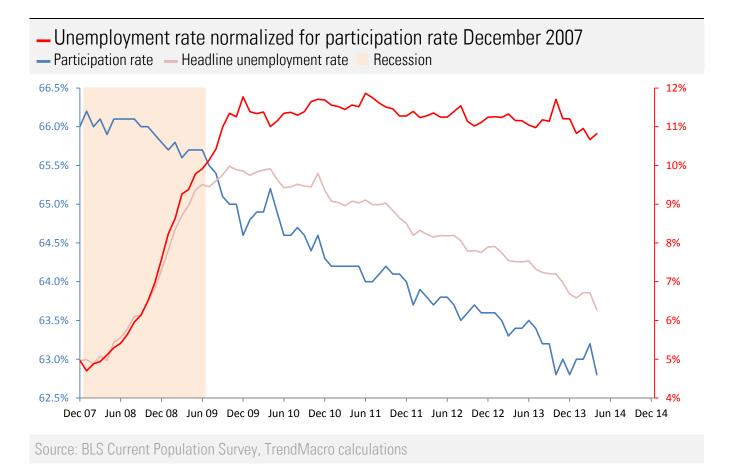
Donald Luskin: 312 273 6766 <u>don@trendmacro.com</u> Thomas Demas: 704 552 3625 <u>tdemas@trendmacro.com</u>

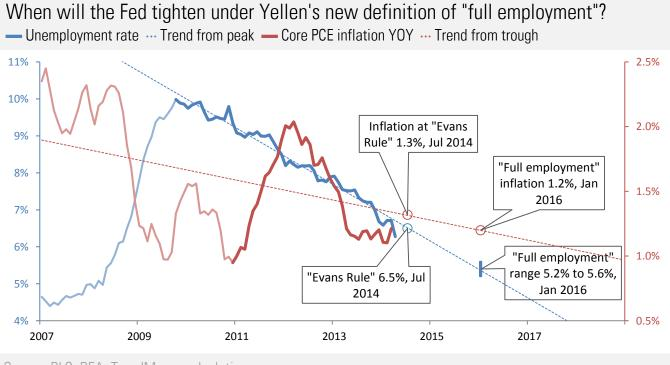
Copyright 2014 Trend Macrolytics LLC. All rights reserved. This document is not to be forwarded to individuals or organizations not authorized by Trend Macrolytics LLC to receive it. For information purposes only; not to be deemed to be recommendations for buying or selling specific securities or to constitute personalized investment advice. Derived from sources deemed to be reliable, but no warranty is made as to accuracy.

Today's payroll data: what you need to know -- where did the jobs come from? Sequential month change, thousands SA ---- Net job losses Biggest change per detail module: best worst

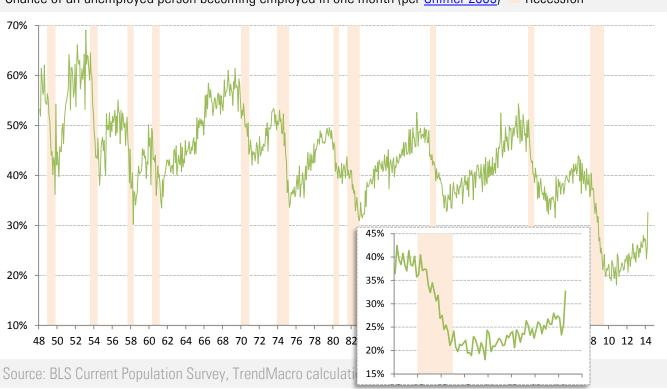




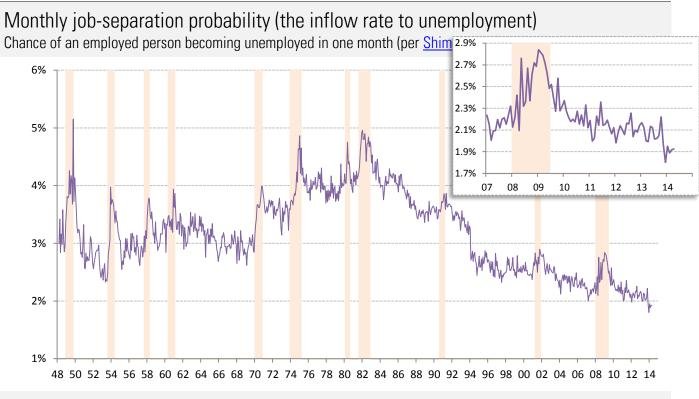




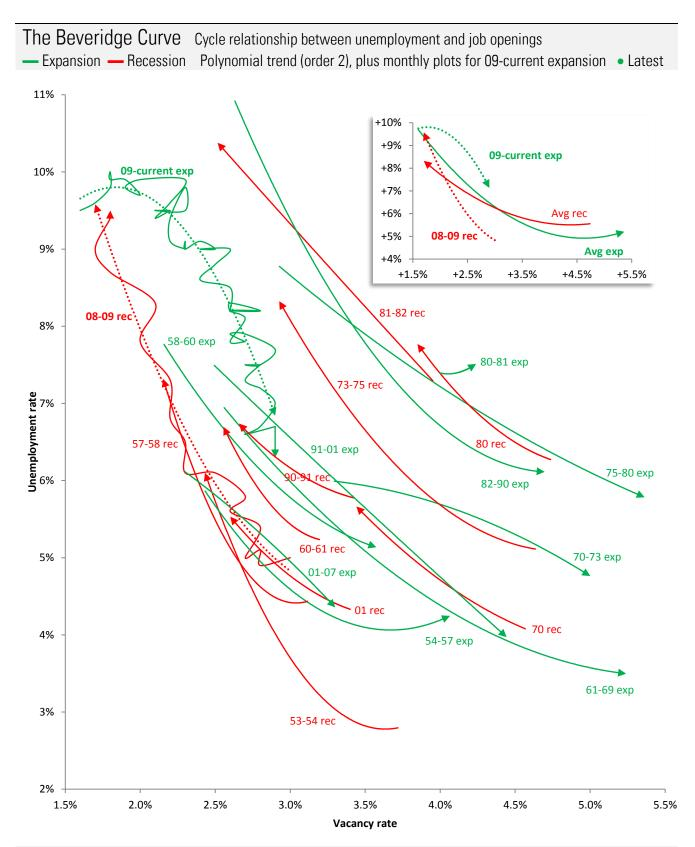
Source: BLS, BEA, TrendMacro calculations



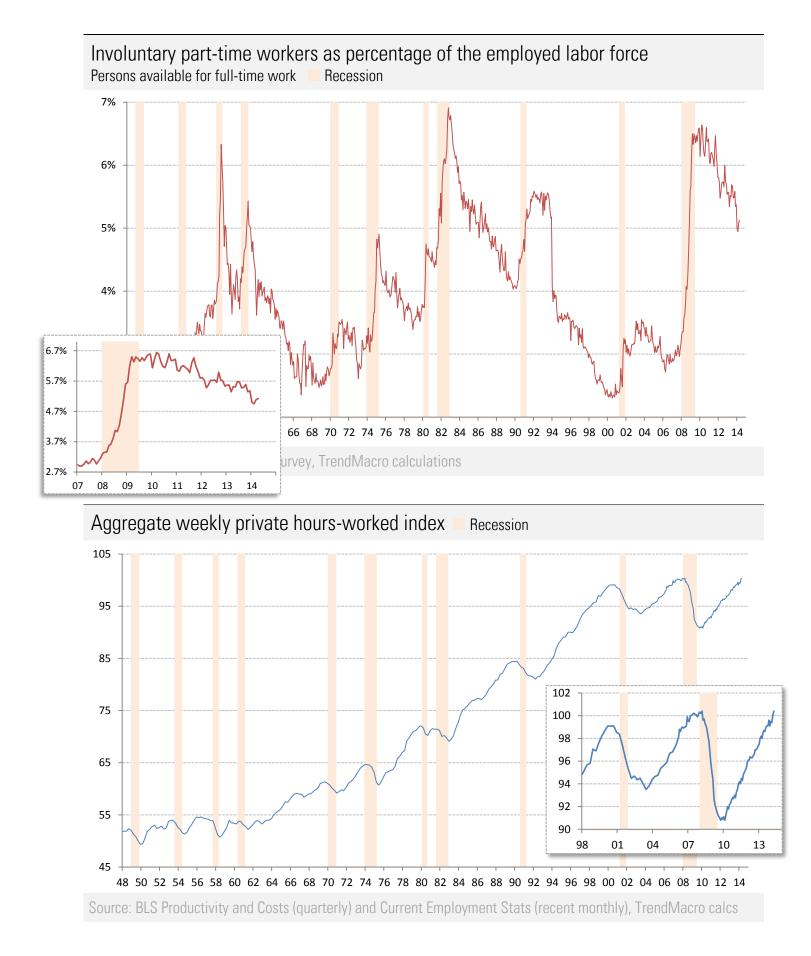




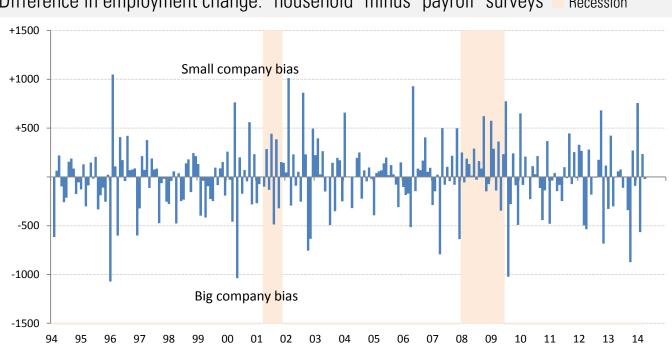
Source: BLS Current Population Survey, TrendMacro calculations



Source: BLS Current Population Survey & JOLTS. Pre-2000:Conference Board normalized per Valletta (2005), TrendMacro calculations

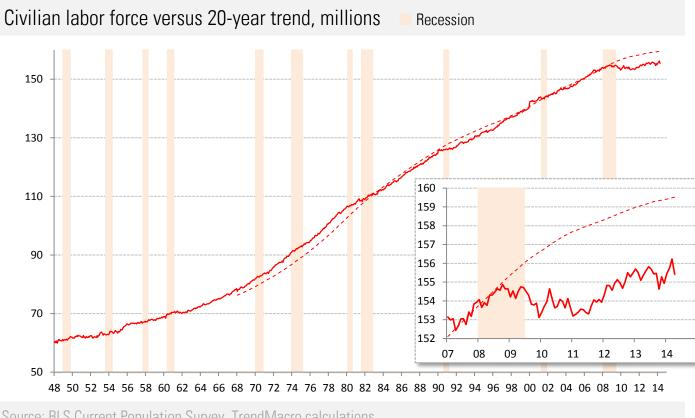


## 



Difference in employment change: "household" minus "payroll" surveys Recession

Source: BLS Current Population Survey and Current Employment Statistics, TrendMacro calculations



Source: BLS Current Population Survey, TrendMacro calculations