

## **Data Insights: Jobs**

Friday, November 8, 2013

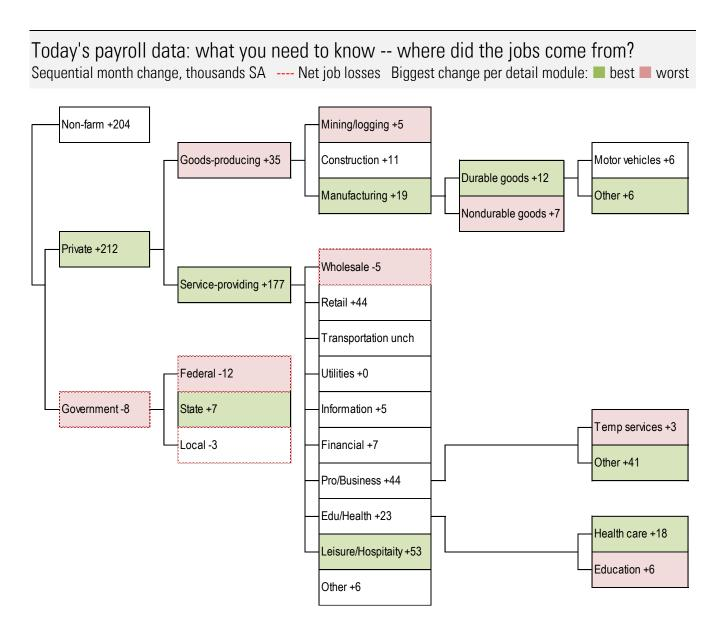
Today's jobs data: what you need to know						
Non-farm payrolls	Change Oct:	+204	Revision Sep:	+15	Revision Aug: +45	tidan ta
Private payrolls	Change Oct:	+212	Revision Sep:	+24	Revision Aug: +46	Halamaa
Employment	Change Oct:	-735				
Unemployment	Change Oct:	+17				$-i_{\mu} H_{\nu,\mu} In_{\nu}$
Civilian labor force	Change Oct:	-720	4.50 million be	low trend	More than all leavers employed	արդարդի
Unemployment rate	Oct:	7.28%	Change Oct:	+0.04%		
Underemployment rate	Oct:	13.8%	Change Oct:	+0.2%		
Participation rate	Oct:	62.8%	Change Oct:	-0.4%		
UE adjusted for participation	Oct:	0.0%	Change Oct:	-12.76%		
Avg weeks unemployed	Oct:	36.1	Change Oct:	-0.8		
% longterm unemployed	Oct:	36.1%	Change Oct:	-0.8%		
Agg hours worked index	Oct:	98.8	Change Oct:	+0.2%		
Agg weekly earnings	Oct:	113.6	Change Oct:	+0.3%		
Monthly job-finding probability	Oct:	26.8%	Change Oct:	+1.1%		
Monthly separation probability	Oct:	2.2%	Change Oct:	+0.1%		
% involuntary part-time	Oct:	5.6%	Change Oct:	+0.1%		\\\\\\\\\\\\\\\\\\\\\\\\\\\\\\\\\\\\\\
"Household" vs "Payroll" jobs	Change Oct:	-1004				Tapes d

Source: Bureau of Labor Statistics, TrendMacro calculations

## For more information contact us:

Donald Luskin: 312 273 6766 don@trendmacro.com
Thomas Demas: 704 552 3625 tdemas@trendmacro.com

Copyright 2013 Trend Macrolytics LLC. All rights reserved. This document is not to be forwarded to individuals or organizations not authorized by Trend Macrolytics LLC to receive it. For information purposes only; not to be deemed to be recommendations for buying or selling specific securities or to constitute personalized investment advice. Derived from sources deemed to be reliable, but no warranty is made as to accuracy.

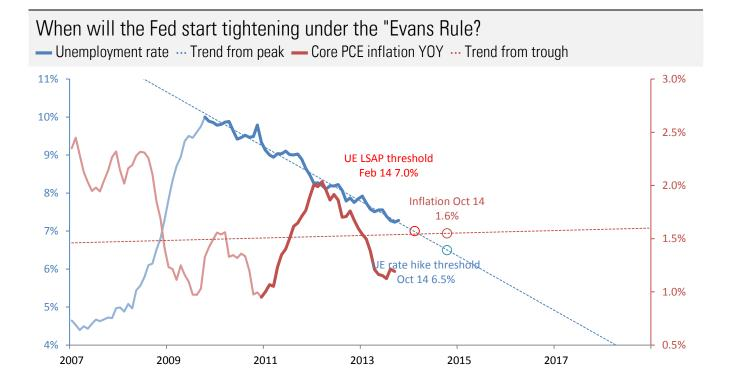


## Unemployment rate normalized for peak participation rate March 2001

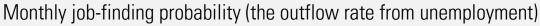
Participation rate — Headline unemployment rate — Recession



Source: BLS Current Population Survey, TrendMacro calculations

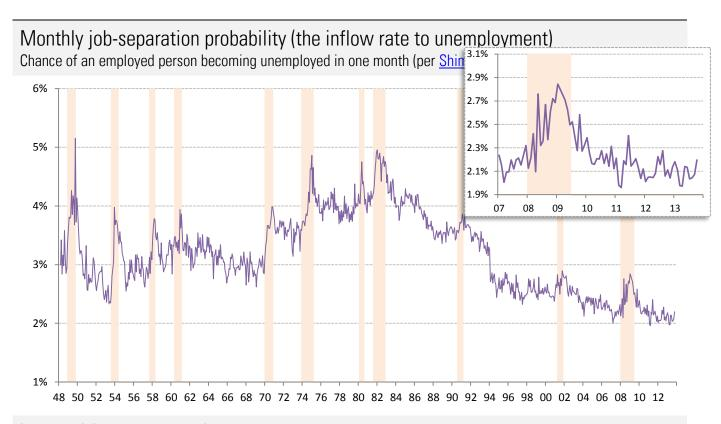


Source: BLS, BEA, TrendMacro calculations



Chance of an unemployed person becoming employed in one month (per Shimer 2005) Recession

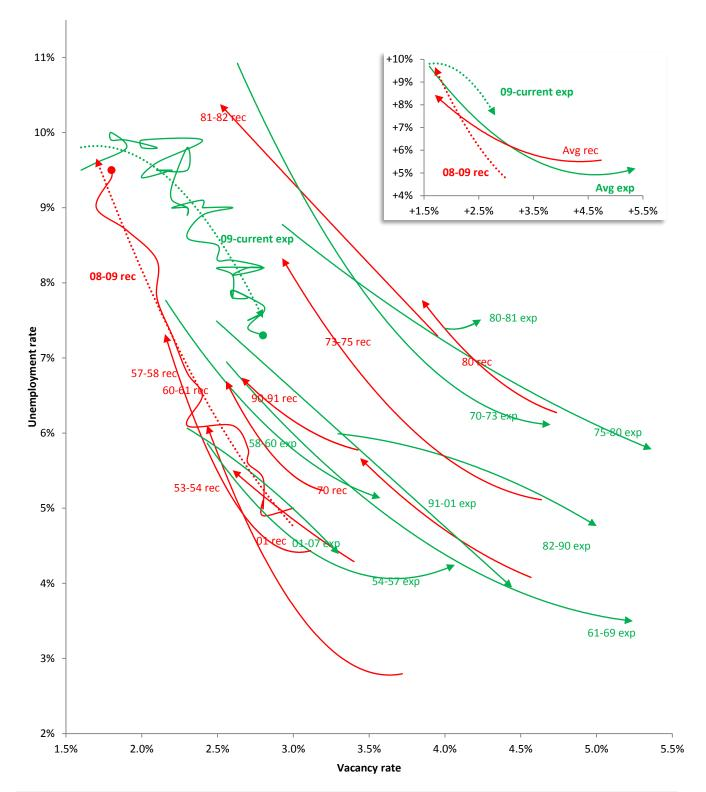




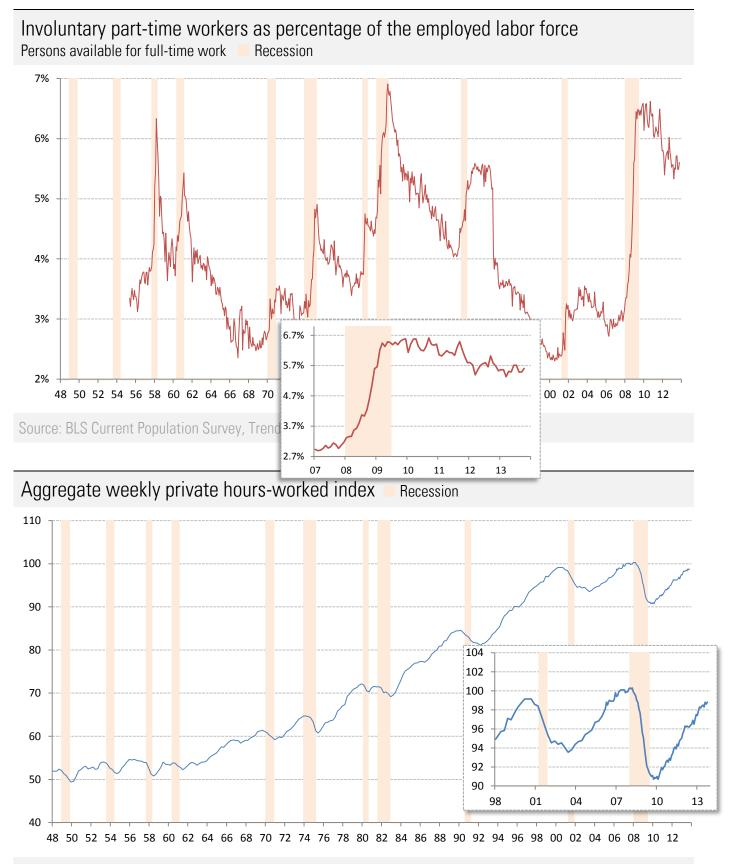
Source: BLS Current Population Survey, TrendMacro calculations

The Beveridge Curve Cycle relationship between unemployment and job openings

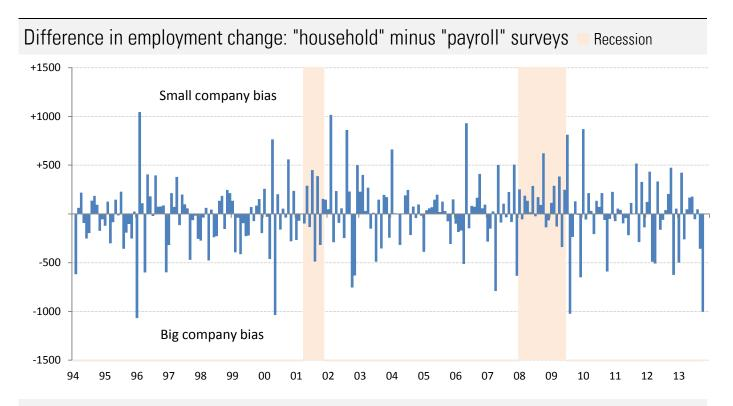
— Expansion — Recession Polynomial trend (order 2), plus monthly plots for 09-current expansion • Latest



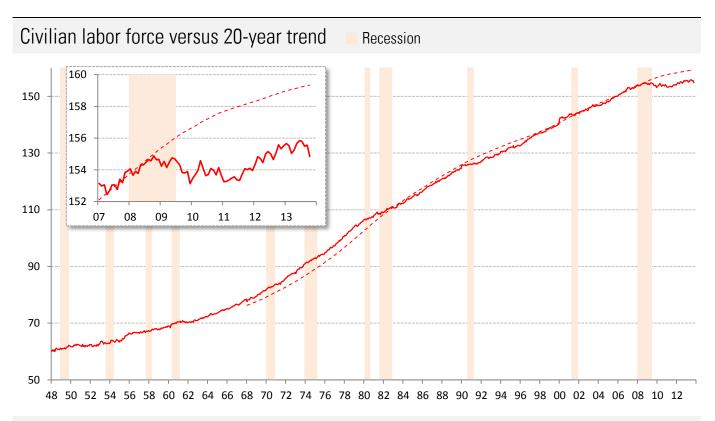
Source: BLS Current Population Survey & JOLTS. Pre-2000:Conference Board normalized per <u>Valletta (2005)</u>, TrendMacro calculations



Source: BLS Productivity and Costs (quarterly) and Current Employment Stats (recent monthly), TrendMacro calcs



Source: BLS Current Population Survey and Current Employment Statistics, TrendMacro calculations



Source: BLS Current Population Survey, TrendMacro calculations